# 11 Mind the gap

A social practice approach to wellbeing-driven design

Holger Klapperich, Matthias Laschke, Marc Hassenzahl, Melanie Becker, Diana Cürlis, Thorsten Frackenpohl, Henning Köhler, Kai Ludwigs and Marius Tippkämper

# Understanding wellbeing is not enough

Human–Computer Interaction (HCI) and Interaction Design (ID) focus increasingly on designing technology in ways to increase users' subjective wellbeing through interaction (see Diefenbach, 2017). Consequently, a number of models attempt to describe 'wellbeing' and 'positive experiences'. For instance, Desmet and Pohlmeyer (2013) provided a 'frame-work for positive design [...] that includes three main components of subjective wellbeing: pleasure, personal significance and virtue'. Jordan (2000) distinguished four types of pleasure: physio-, socio-, psycho- and ideo-pleasure. Hassenzahl et al. (2013) introduced an approach based on psychological needs, such as autonomy, relatedness, competence, stimulation, and popularity, which provide 'potential "sources" of positivity, meaning – and ultimately – happiness, when fulfilled'. Those approaches mainly provide a general mindset, that is, a high-level model of how wellbeing might be best understood in the context of technology design. However, in design the devil is in the details. While understanding positive experience is a good start, this alone does not provide sufficient support to design for wellbeing. In other words, there is a substantial gap between the abstract models of wellbeing in HCI/ID and the concrete design of wellbeing-driven technology.

In this chapter, we suggest a practice-oriented approach to begin to bridge the gap between abstract experiential design objectives and specific products and interactions. We start with a short introduction to our theoretical understanding of wellbeing-driven design and show how elements of social practice theory can inspire a set of practical design-supporting activities. Then, we present and discuss a case study to highlight challenges and opportunities of the suggested approach. Finally, we discuss potential future work and some ethical challenges.

# Linking wellbeing and social practice theory

Subjective wellbeing (i.e., happiness) is essential to people. Lyubomirsky (2007) describes happiness as the 'experience of joy, contentment, or positive well-being, combined with a sense that one's life is good, meaningful and worthwhile' (p. 32). Obviously, this description is too unspecific for design. Furthermore, it is a pressing question how positive experiences are formed, and what role technology might play in this process.

Sheldon and Lyubomirsky (2006) argued that intentional activities are an important source for wellbeing. What people do and how they do it can increase or decrease wellbeing in everyday life (see also Diefenbach et al., 2017). While Sheldon and Lyubomirsky




Figure 11.1 Overview of a set of needs.

Hassenzahl et al., 2010; based on Sheldon et al., 2001.

(2006) focused on carefully arranged, intentional, therapeutic activities, such as reflecting on personal strengths or being grateful, we assume that wellbeing is also made through mundane everyday activities (see Huta & Ryan, 2010), such as preparing coffee.

Hassenzahl et al. (2010) introduced a set of needs into HCI and ID (see Figure 11.1). They understand this particular set as a multifaceted lens increasing the comprehensibility of the sources for positivity in everyday activities. Needs offer a valuable way to characterise and categorise positive experiences. They constitute a starting point as well as an objective for design.

Conceptually, in order to provide greater need fulfilment, it seems to be a small step to design for wellbeing by arranging and crafting mundane everyday life activities deliberately (Hassenzahl et al., 2013). Practically, the gap between possibilities for need satisfaction and actually creating specific activities in a fulfilling way is substantial. Moreover, HCI and ID focuses primarily on things such as artefacts and technology. The emerging interaction of people with technology and artefacts could be seen as a way to shape the activity and ultimately the experience. What is needed is an action-oriented framework, which explicitly includes the material as an important constituent of action.

To this end, social practice theory (Reckwitz, 2002) provides a number of ideas which help to bridge the gap between abstract need fulfilment and concrete, situated, everyday use of technologies (Hassenzahl, 2018). First of all, a social practice can be understood as:

a routinized type of behaviour which consists of several elements, interconnected to one another: forms of bodily activities, forms of mental activities, 'things' and their use,

a background knowledge in the form of understanding, know-how, states of emotion and motivational knowledge.

(Reckwitz, 2002, p. 294)

'A practice forms a 'block' whose existence necessarily depends on the existence and specific interconnectedness of these elements, and which cannot be reduced to any one of these single elements' (Reckwitz, 2002, p. 250). In this sense, practice theory is an action theory that focuses on the constitution of routine everyday behaviour through 'shared knowledge, which enables a socially shared way of ascribing meaning to the world' (Reckwitz, 2002, p. 246).

Based on Reckwitz (2002), Shove et al. (2012) further simplify the notion of a social practice. To them, the practice as a unit of analysis consists of *competence* (e.g., skill, knowhow and technique), *meaning* (e.g. symbolic meanings, ideas and aspirations) and the *material* (e.g. objects, tools and infrastructures). Forming a practice is understood as establishing new links between these elements. In addition, if any of those three elements changes or is changed, the remaining elements will change, too.

Shove et al.'s structure is especially helpful from a design perspective. First, it highlights the integral role of the material (e.g., technology in the context of HCI/ID) and asserts that practice and material are inseparable. Whether intended by design or not, the particular form of the material will inevitably shape the practice, in the same way the practice shapes the material. A close interdependence of action and the 'tools for action' are decisive factors to which extent the material has an impact on a practice. Second, competence in the sense of 'technique' underlines bringing in knowledge and skills by incorporating technology (Ihde, 1990). We have to bear in mind, that today's technology design mainly attempts to 'move' competence into the material in order to enable the user to fulfil a task. For instance, almost every car is equipped with a navigation system. Skills of wayfinding (competence) are moved into the car (material) in the form of navigation systems. Wayfinding as a practice changes dramatically or even disappears (e.g., Aporta & Higgs, 2005). Third, thoughts, emotions and motives are subsumed under the notion of *meaning*. Shove et al. (2012, p. 23) argue that meaning is 'tricky territory in that those who write about social practices are in much less agreement about how to characterize meaning' and therefore it should be dealt with cautiously.

We suggest that the notion of needs helps to clarify the 'tricky territory' of meaning. The fulfilment of certain needs is the basis of the motivation to perform an activity, i.e., to engage in a practice. Although there are only a few needs, there are numerous ways in which they are fulfilled. We believe that this link between social practices and need fulfilment outlines a comprehensible approach which helps to bridge the gap between abstract notions of wellbeing through need fulfilment and general and concrete ways of the same (see Figure 11.2).

Finally, Shove et al. (2012) distinguish 'practice-as-performance' from 'practice-asentity'. Practices constitute themselves, change and dissolve through individual performances: '[...] Through performance, through the immediacy of doing, [...] the "pattern" provided by the practice-as-an-entity is filled out and reproduced' (Shove et al., 2012, p. 7). The practice-as-entity is thus more normative, a potentially idealised representation of a practice. For example, if talking with other people about practices of riding a bike, most people will know that the material is a bike, that particular competencies are required in order to be able to ride the bike. The potential meanings might be resourcesaving, weather-dependent, slow, healthy, exhausting or dangerous. This practice pattern

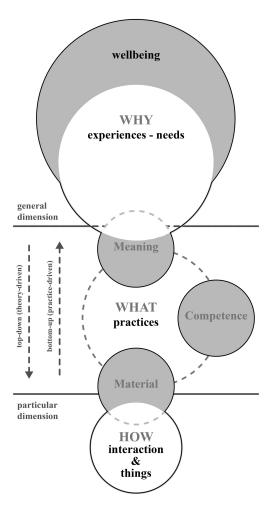


Figure 11.2 How practices link the particular dimension of 'How' (e.g., design) and the general dimension 'Why' (e.g., research).

is constituted through single performances and experiences but provides a more abstract blueprint of what it means 'to ride a bike'. At the same time the pattern impacts the way the practice is performed. Changes in practices happen through deviations in performances, which eventually alter the pattern. For example, people who grew up in a time when it was still unusual to own a car, used bikes frequently, making it the dominant mode for individual transportation. The practice was related to feelings of autonomy and freedom. Later, the car took over and today, in the Western world, riding a bike is more closely related to leisure time, health and sustainability than to getting from A to B. As a result, it is important for designers to understand that they are able to modify practices by changing the material, the meaning and also the competence involved.

In sum, practice theory provides a relevant theoretical frame, which links action, knowledge, material and meaning with each other and suggests a reciprocal relationship. Design artefacts (i.e., material) provide opportunities for action, and the performance of a

practice creates meaning through the particular configuration of all elements. Moreover, practice theory addresses the way practices change over time. Finally, it provides a way to understand single, situated, highly context-dependent instances of performed practices as part of a more abstract, culturally shared and understood overall pattern. By introducing a link between the meaning of specific practices and psychological need fulfilment, the present approach constitutes a reasonable conceptual and methodological approach to wellbeing-driven design.

# The practice of wellbeing-driven design

We divide our approach to design for wellbeing into six steps: (1) to delimit the design space, (2) to gather positive practices, (3) to consolidate, (4) to design ideal practices, (5) to specify the material and (6) to realise the material.

In the following, we introduce each step by (a) clarifying its purpose, by (b) describing the main activity to achieve this purpose and by (c) presenting some illustrative insights from one of the case studies we conducted to explore the approach.

# Step 1: Delimit the design space

Most practical design projects require to limit and structure the design space beforehand, mainly due to limited resources in terms of time and money. In general, our approach assumes a top-down perspective (see Figure 11.2): design for wellbeing should ideally begin with 'designing' positive moments which are experienced within meaningful practices, and only later should it address the 'things' (i.e., technologies) which are required in order to shape the practice accordingly. For example, one can take a certain interest as a starting point, such as looking for ways to support couples in long-distance relationships. Such a 'theme' will help to focus on a group of practices, such as how couples try to feel close over a distance. This limitation reduces the research area and makes the design work more manageable. The 'theme' itself does not need to be justified, as long as the designers who are involved agree on its relevancy. However, in reality many technology design projects are *bottom-up*, that is, they start from the materials which are to be used later. For example, when designing in the context of cars, one may focus on practices related to cars. When designing a coffee machine, one may focus on practices of brewing coffee (as in our case study). In general, there is a danger of setting the limits too narrow. Thus, we always recommend broadening the scope a little further than one would typically consider given the material at hand. For example, in the context of brewing coffee, one may focus on broader practices, such as the 'coffee klatsch' (a spontaneous get together for having a coffee and a chat), rather than on narrow issues of, for instance, operating the coffee machine.

To familiarise oneself with the theme, initially, a number of practices from one's own everyday life experience should be compiled, in order to get a feel for the design space. Of course, it is possible that the research area at hand is not ubiquitous and there is no connection to the designer's personal experience. For instance, it may be difficult to name practices of parenting without the experience of being a parent. However, even in this case, culturally shared notions of practices exist. They may lack detail and may even be overly stereotypical; nevertheless, they can and should serve as a starting point for future research. If resources allow for it, a number of additional open conversations with other people outside the team may add further depth to the initial design space. Another source for practices can be found in movies or literature (Blythe & Wright, 2006). In general, the practices gathered in this first step should be as authentic as possible.

# Step 2: Gather positive practices

Typically, empirical explorations of tasks and contexts which support design, attempt to answer the question of what people do and what types of problems they experience – on average. Design is then used to supposedly 'solve' these problems. In fact, the gap between the knowledge which is gathered through this type of analysis (e.g., average notions about the problems people have with brewing coffee) and potential solutions (e.g., new ways of brewing coffee) is wide, potentially leading to the disconnection of 'data' and 'idea' (design gap, Wood, 1997). We advocate a different strategy, namely to analyse people, we call them 'positive practitioners', who particularly take joy from a practice within the limits of the given theme (Step 1). Those instances of outstanding performances of positive practices in terms of need fulfilment will serve as further inspiration for the deliberate (re)design of practices.

We explore the main elements of a positive practice through applying a semi-structured interview and an in situ (re-)performance of the positive practice. To this end, we developed the positive-practice canvas (PPC) as a design-oriented, visual interview guide (see Figure 11.3). The PPC is printed on an A3 paper size format. On the one hand, it provides an overview of all relevant elements and key questions. On the other hand, it works as a notepad to document answers. As a first step, we ask participants to 'pick a positive everyday practice, associated with the [theme]'. We then ask participants to perform the positive practice they have picked. Ideally, researchers would find themselves in the right place at the right time. As this is only rarely possible, we encourage the interviewee to act out the practice as close to the original performance as possible. Subsequently, we ask participants to go through the practice just performed before step-by-step using the PPC. In each step we ask participants to elaborate on the meaning (e.g., 'Take a minute to think about the selected practice', 'Tell me why you are engaging with this practice', 'What is your motivation?'), the competencies (e.g., 'What kinds of skills and knowledge are necessary to perform your practice?'), and the material (e.g., 'What kinds of objects do you use to do this?'). From a wellbeing perspective, it is important to gather the specific meaning of a given practice which is provided by the participant. While practices can be comprised of similar materials and competencies, they can differ in the way they are performed. For instance, the act of riding a bike requires a bicycle and the skills to ride it. However, an especially competence-oriented way to ride a bike (e.g., a BMX) certainly differs from a, say, socially-oriented way (e.g., touring with friends). When trying to pinpoint the needs which are involved proves to be difficult, the guideline offers clarifying questions (based on Sheldon et al., 2001), such as: 'When you engage in this practice, do you feel close to people important to you?' (relatedness), or '... do you feel like experiencing something new?' (stimulation). Through these questions, different types of motivations can be brought up and they may help to characterise the meaning which is experienced by the interviewee. It is advisable to first find out about the motivation which stands behind the motivation to perform a certain practice (i.e., meaning) as it helps immensely to gather information on the competencies and the materials which are needed. When talking about the materials, the interviewer must not only take material objects (e.g., tools) into focus, but also the context (e.g., location, time). In each step all three elements are present and remain connected. Thus, the PPC helps to organise, structure and elaborate all elements of a practice.

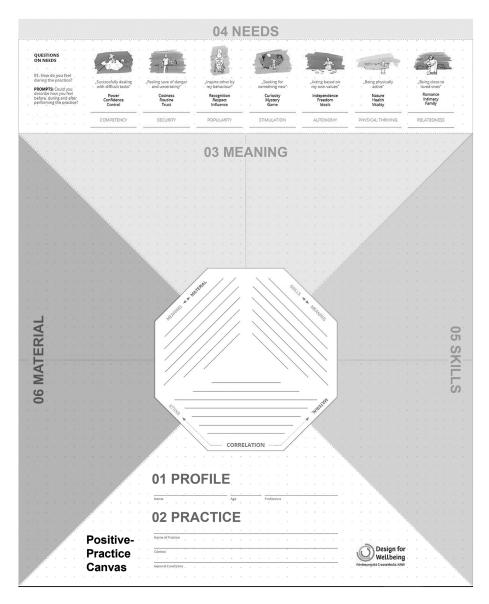


Figure 11.3 The positive-practice canvas (abstracted).

The interviewer should ensure that important information and insights are noted on the canvas (see Figure 11.4). Furthermore, the PPC is accompanied by a more traditional written guideline; both can easily be used together or as separate tools. The PPC's overall goal is to capture the unfolding of a particularly positive performance of a practice over time, organise its content and select verbatim quotes, to make it accessible for design. It needs to be pointed out that from our experience, it is better to let participants describe different practices one after the other rather than mixing them up in one description.



Figure 11.4 A handwritten positive-practice canvas used in an interview.

In our case study we interviewed eight people who enjoy brewing coffee and gathered 17 single positive practices. P1, a 29-year-old male civil engineer, enjoys 'coffee brewing for guests'. He wants to be a good host: '[...] I want to demonstrate hospitality by giving only the best to my guests.' He creates an atmosphere of comfort and cosiness through the warmth and smell of the freshly brewed coffee. This practice is driven by the need of *relat-edness*: he takes care of his guests, as they are important to him. For example, it is important for him not to lose contact with his guests during the practice of brewing coffee. As a result, he gives a detailed explanation, attempts to keep them in a loop and tries to make the coffee brewing process more transparent. P2, a 35-year-old female student, engages in a 'ritualised coffee brewing'. For her, the manual coffee grinder is the most important tool in the kitchen. Grinding the beans, taking care of the coffee is a sign of taking a moment off on a busy day. P2 enjoys the ritual and the security it provides: '[...] it is like a holiday from daily life, a break.' These examples show how practices can be distinguished by the major needs they fulfil. Although both practices involve the preparation of coffee, their purpose is quite different, which in turn impacts the way the practice is performed.

# Step 3: Consolidate positive practices

Gathering positive practices results in a collection of distinct, individual, positive performances of practices. Depending on the number of 'positive practitioners' interviewed and

their practices, the collection of positive practices can become large. On the one hand this is good, as it represents a substantial pool to be inspired by; on the other hand, this pool might need to be consolidated. We suggest two different strategies. One is to take the most inspiring positive practice (with a clear need fulfilment and a strong connection between all elements) and to use it as anecdotal input for design. The other is to further consolidate the gathered positive practices.

We suggest the above can be consolidated by grouping practices which are similar in terms of their meaning (i.e., needs fulfilled) (see above). This results in bundles of practices with the same meaning populating the same design space (in our case, to brew coffee). Similar practices are not 'averaged', but rather accumulated to enrich the designer's understanding through different combinations of competencies and materials leading to a similar meaning. The overall aim is to gain an understanding of the underlying pattern of a practice. A tool that may assist in consolidating is an accumulation chart, a simple table. The idea of the chart is to compare the individual PPCs and their elements. Each row of the table represents an individual positive practice, since the unit of the analysis is the practice and not to be confused with the individual practitioner. Columns of the chart start with the title of the practice, the name or code of the contributing participant, the meaning and the ascribed need, the competencies and finally the materials which are involved. Here it is helpful to highlight needs by using different colours. The difference between raw data and processed data needs to be apparent (see Figure 11.5 for an exemplary accumulation chart).

In our case study of brewing coffee, 17 positive practices were copied into an accumulation chart and sorted into three bundles of shared meaning. The first bundle, labelled 'brewing a coffee as a ritual', describes practices that fulfil the need of security and highlights the actual process of brewing a coffee and the positivity of a repetitive action. For instance, P1 characterises brewing coffee as a morning routine, that is, a fixed procedure that ensures that every day starts with a good coffee. For him, timing plays an important role. He mentioned: 'I boil water while taking a shower. Thus, I can make a coffee right after showering.' P1 experiences the efficiency, the interlocking of different activities, as positive. P3 describes a further security practice. She likes to brew a coffee in a way to always achieve the same quality: '[...] without my [particularly] coffee it is not a real start of the day.' The second bundle of shared meaning is to 'brew a coffee in a professional way'. It addresses the need for competence. A third bundle is 'brewing a coffee for others' (a relatedness practice).

Examining practices with similar meanings in a similar design space focuses as well as broadens the perspective on what people do and feel within a practice. In all of the three examples, the practice of preparing coffee helps the participants to feel competent, to feel safe and to feel related. Moreover, the particular needs stay the same, but the ways to fulfil these needs vary. The different practices of preparing coffee with the same goal of satisfying needs provide inspiring ways to design for different competencies and materials.

#### Step 4: Design ideal practices

Practices have a narrative structure: they unfold linearly over time through their performance. However, even very positive performances are not always ideal. The purpose of this step is to write a story about how an *ideal* performance of a practice in terms of need fulfilment may unfold over time. Furthermore, Step 4 offers the possibility of including authentic research findings in the design process and making those insights traceable at the same time.

| social practice   |   | meaning:  | competencies:  | material:   |  |
|---|---|---|--|---|--|
| social practice   | Happy User  | bulletpoints and quotes from the interview  | bulletpoints and quotes from the interview   | bulletpoints and quotes from the interview  | satisfied need   |
| Daily preparation of<br>Latte Macchisto using<br>Portafilter coffee<br>machine  | : P2, F, freelance<br>Fashion designer  | Coffee making as a daily morning ritual / daily ritual which must<br>not be changed   | Knowing how the machine works  | Well performing coffee maker (Portafilter coffee<br>machine by Gastroback)  | Safety   |
|   |   | Consistently high quality of coffee taste & perfect milk foam<br>Pleasure   | Choosing the right Espresso coffee beans<br>Frothing the milk: Choosing the right temperature for<br>the right milk  | Latte Macchiato glasses + Long spoons<br>Milk frother (Frother for the stove / Battery-operated<br>handheld device)   |  |
|   |   | Waking up ("I need my coffee in the morning for a good start to<br>the day")  | Understanding the features and finding the correct<br>settings   | Choosing the right Espresso coffee beans  |  |
|   |   | Part of common life / every-day life  | Right interplay of grinding degree, water pressure and<br>coffee bean  | Coffee grounds container for easier emptying  |  |
|   |   | Taking a break with husband in the kitchen  | coffee bean<br>Continuously trying out in order to get the perfect<br>individual coffee taste  | Accessoires: rubber mat for setting aside hot milk,<br>small cups, spoons, different filters  |  |
|   |   | Ability to offer very good coffee to family / friends /<br>acquaintances and neighbours   | Finding out about the correct settings with the aid of   | Stove   |  |
|   |   | (Being known for serving very good coffee)  | youtube videos   |   |  |
| Preparation of coffee<br>using Havio V60 Drejk<br>kettle (Hand filter) In<br>the morning on<br>weekends for family<br>and friends | P3. M. UX Designer  | Preparing a special coffee for family and friends   | Knowledge about the right preparation method<br>(Amount of beans, grinding degree, Ratio of water<br>and coffee, right way of pouring brewing, specifics)  | Hario V60 Buono Drip Kettle (Especially built to<br>optimise the process of pouring over hot water)   | Relatedness  |
|   |   | Sharing with others   | to keep the others in the llop of brewing coffee   | Hario V60 Buono Drip Kettle (Especially built to<br>optimise the process of pouring over hot water)   |  |
|   |   | "His speciality" – He is experienced and his skills will ensure a good outcome  | Preparation off the top of your head   | Paper filter of Hario V60   |  |
|   |   | Welfare of his family   | Mental preparation: especially when handling may   | Old jug made from ceramic with insulating cover   |  |
|   |   | Time and effort for others ("Providing more than just a cup of  | require more attention / visualising the proceedings<br>Rapid recognition of different results (colour, taste,   | Electric coffee grinder (Gastroback) / manual coffee  |  |
|   |   | coffee")<br>Being part of the process from the beginning until the end /<br>capability to control the process   | smell)<br>Choosing a specific coffee beam (in-depth knowldge<br>of origin, growing region, taste, particularities of the<br>coffee beam; i.e. he once tried a coffee made from<br>Indian coffee beams, which supposedly is very rare)  | grinder (Hario)<br>Scale  |  |
|   |   | Understanding the process and the science behind it<br>Continually challenging and improving oneself  | Keeping a steady level<br>Experimenting with various determinants  | Timer / mobile phone  |  |
|   |   | Honest and authentic preparation of coffee  | Constantly improving his tools ("MacGyver of<br>Coffee")   |   |  |
|   | P4, M; 38, Sales<br>manager in a medium-<br>sized comparison<br>married, 2 children | "I am treating myself"  | "single work steps are not difficult"  | "The coffee maker indicates the right amount of coffee<br>beans"  | Autonomie  |
|   |   | »I am treating myself with the perfect coffee. I am taking the  | Grinding the coffee correctly  | »25 seconds for this activity are untouchable«  |  |
| Preparing espresso<br>coffee for himself in<br>the morning using<br>Portafilter machine   |   | »I am always looking for the best espresso (Godshot)«   | 15 kg steady pressure  | 100 % Robusta coffee bean<br>23 €/kg • 1 kg / Month<br>obtained from a coffee mastery from Cologne  |  |
|   |   | "I am glad that everything went well"   | Operating a machine  | obtained from a coffee roastery from Cologne<br>Rocket Cellini Classic<br>(Portafilter coffee machine,<br>2 Kreiser ) approximately 1100 €  |  |
|   |   | "Preparing the coffee and enjoying it afterwards 9/10 points<br>others have prepared the coffee for me 5/10, but only if it is the<br>perfect espresso."  | Cleaning a machine   | Tamper  |  |
|   |   | "Challenging myself"  | Panning the cup in order to be able to drink all of the<br>coffee crema  | Customised cup (Ristretto cup, heated)  |  |
|   |   | "Relaxing and enjoying something just for myself"   | correctenia  | Vision: »better maschines<br>more barometers,   |  |
|   |   |   |  | more manometer«   |  |
|   |   | "Allowing others to prepare an espresso with my coffee maker"   | As already mentioned above: foam milk  | As mentioned above, minus Olive oil, plus milk and a<br>small milk jug  | Popularity   |
| Espresso und  | P4, M; 38, Sales<br>manager in a medium-<br>sized company,<br>married, 2 children   | Inspiring others - evoke interest for espresso coffee   |  | plus: Nespresso maschine in case that there are more<br>guests visiting.  |  |
| Milchkaffee /<br>Cappuchino kochen  |   | Passing on gathered know-how, sharing knowledge and opinions<br>about taste   |  | Autors traing.  |  |
| für andere / Gäste  |   | I enjoy preparing coffee for others<br>(6/10)   |  |   |  |
|   |   | (6/10)<br>"Treating others"   |  |   |  |
|   |   |   |  |   |  |
|   |   | Morning ritual  |  | A sufficient amount of time   | Safety   |
|   |   | Waking up and starting the day off right  | Everything is happening simultaneously/ everything is  | Resources: Coffèe beans, milk, water<br>Manual coffèe grinder, cafetière, cups, kettle, gas   | Safety   |
| Energetic preparation   | P1, M, 29, Civil  | Waking up and starting the day off right<br>Taste and smell revive the senses   | interlinked  | Resources: Coffee beans, milk, water  | Safety   |
| Energetic preparation<br>of coffee  | P1, M, 29, Civil<br>engineer  | Waking up and starting the day off right<br>Taste and smell revive the senses<br>Joyfal anticipation / Drinking coffee in the morning as<br>motivation  | interlinked<br>Choosing the right coffee beans<br>Anticipating prospective duration of processes /   | Resources: Coffee beans, milk, water<br>Manual coffee grinder, cafetière, cups, kettle, gas<br>stove  | Safety   |
| Energetic preparation<br>of coffee  |   | Waking up and starting the day off right<br>Taste and smell revive the senses<br>Joyful anticipation / Drinking coffee in the morning as  | interlinked  | Resources: Coffèe beans, milk, water<br>Manual coffèe grinder, cafetière, cups, kettle, gas   | Safery   |
| Energetic preparation<br>of coffee  |   | Waking up and starting the day off right<br>Taste and small revive the senses<br>Joyful anticipation. 'Drinking coffee in the morning as<br>motivation<br>the extreme needs to be right/ proparing coffee my own hands  | interfinked<br>Choosing the right coffee beans<br>Anticipating prospective duration of processes /<br>Bearing in mind variables (Amount of Vater, Amount<br>of coffee, grinding degree, etc.)<br>"Made with love" / you need to take time / "I know  | Resources: Coffee beans, milk, water<br>Manual coffee grinder, cafeitier, cups, kettle, gas<br>stove<br>Fixed sequence of actions   | Saley  |
| Energetic preparation<br>of coffee  |   | Waking up and stating: the day off right<br>Taste and mult levice the senses<br>Joyfal anticipation / Dinking coffic in the morning as<br>motivation<br>the outcome needs to be right/ proparing coffice my own hands<br>Hospitality: "I would like to offer scattering sepcial"  | interfinked<br>Choosing the right coffee beans<br>Anticipating prospective duration of processes /<br>Bearing in mind, variables (Amount of water, Amount<br>of coffee, grinding degree, etc.)   | Resources: Coffee beams, milk, water<br>Manual coffee grinder, cafeitire, cipa, kettle, gas<br>store<br>Fixed sequence of actions<br>A sufficient amount of time  | Safery<br>freing connected to family and friends                       |
| Energetic preparation<br>of coffee<br>Preparing coffee when   |   | Waking up and starting the day off right<br>Taste and mult levice the senses<br>Joyfal anticipation / Dinking coffice in the morning as<br>motivation<br>the outcome needs to be right/ proparing coffice my own hands<br>Houpitality: 'I would like to offer scenething sepcial'<br>Magnets are supposed to field at home / corpores   | interlinked<br>Choosing the right coffee beans<br>Anticipating prospective duration of processes /<br>Bearing in mind variables (Ausound of water, Annound<br>of coffee grainding degree (et a)<br>"Mide with lowe", you need to take time / "I know<br>some of my guest preferences when it comes to<br>drinking coffree"   | Resources. Coffee beam, milk, water<br>Manual coffee printer, cafethere, capes, hettle, gas<br>store<br>Fixed sequence of actions<br>A sufficient amount of time<br>Cory surroundings   | Safety<br>feeling connected to family and friends                      |
| of coffee   | engineer  | Waking up and starting the day off right<br>Taste and mult levice the senses<br>Joyfal anticipation / Dinking coffice in the morning as<br>motivation<br>the outcome needs to be right/ proparing coffice my own hands<br>Houpitality: 'I would like to offer scenething sepcial'<br>Magnets are supposed to field at home / corpores   | interlinked<br>Choosing the right coffset beam<br>Anticipating propertive duration of processes /<br>Bearing in mind variables (Austone) of water, Austonet<br>of coffset, programmed and the second second<br>of the second second second second second<br>source of any passes' product and the second<br>distingt coffset<br>Welcoming any gasters' haid communication?<br>Maintaining friendly stanceptere   | Resources. Coffee beam, milk, water<br>Manual coffee printer, cafetiere, cape, kettle, gas<br>score<br>Fixed sequence of actions<br>A sufficient annotat of time<br>Cosy surroundings<br>Manual coffre grinder, Bialetti, caps, kettle, gas stove   | Safety   |
| of coffee<br>Preparing coffee when  | engineer<br>P1. M. 29. civil  | Waking up and sample field of fright<br>Taste and mall review less senses<br>Joyful auticipation: Drackage coffee in the morning as<br>motivation<br>the outcome needs to be right/ proparing coffee my own hands<br>Hoopitality: 'I would like to offer scattering septiant'<br>My ments are supposed in field in home: cocymen<br>Being able to have consulting special to offer to any sparse'<br>Braining knowledge.  | interfinited<br>Chooing the right coThe beam<br>Anticipating prospective duration of processes /<br>thereing is minicipationed (Automut of water, Automut<br>of coThe, prinding denges, etc.)<br>Made with layer's jour adde to the dim in crunes to<br>draftation coThe'.<br>Welcoming my genets' heid communication?<br>Maintaining a fileadit minocybere<br>Choosing the right coThe beam   | Resources: Coffre beam, milk, water<br>Manual coffee printer, cafether, caps, kettle, gas<br>store<br>Fixed sequence of actions<br>A sufficient amount of time<br>Copy surroundings<br>Manual coffse printer, Taylor, kettle, gas store<br>Resources: Coffse beam, milk, water  | Safery<br>feeling connected to family and friends                      |
| of coffee<br>Preparing coffee when  | engineer<br>P1. M. 29. civil  | Waking up and starting file day off right<br>Taste and multi cive the tensors<br>Joyfal anticipation / Draining coffne in the morning as<br>motivation<br>the outcome needs to be right/ proparing coffne my own hands<br>Houpitality: 'I would like to offer scattering sepcial'<br>My guests are supposed to field at home / corpuses<br>Being able to bus concluding sepcial coffer on gymess'<br>Sharing Loweledge  | interlinked<br>Choosing the right coffset beam<br>Anticipating propertive duration of processes /<br>Bearing in mind variables (Austone) of water, Austonet<br>of coffset, programmed and the second second<br>of the second second second second second<br>source of any passes' product and the second<br>distingt coffset<br>Welcoming any gasters' haid communication?<br>Maintaining friendly stanceptere   | Resources. Coffee beam, milk, water<br>Manual coffee printer, cafetiere, cape, kettle, gas<br>score<br>Fixed sequence of actions<br>A sufficient annotat of time<br>Cosy surroundings<br>Manual coffre grinder, Bialetti, caps, kettle, gas stove   | Safety   |
| of coffee<br>Preparing coffee when  | engineer<br>P1. M. 29. civil  | Waking up and saming field by off right<br>Task and mell review less senses<br>logistic anticipation: Denkings coffee in the morning as<br>metivation<br>intervention. The sense sense sense<br>the content needs to be right / propring coffee my own hands<br>Hospitality: 'I would like to offer something sepcial'<br>My guests are supposed to feel at home: / corpuse<br>Being able to have something sepcial to offer to my guests.<br>Staring Loweldog.<br>The best way be beak to same way good coffee for a large<br>second of people<br>Demonstrating kanow-how<br>"I am well-proposed. He a well appointed bhornony" / faeling  | interfinited Chooking the right coffse beam Anticipating respective duration of processes. Beaming in multi variable (Automut of variables). Beaming in multi variable (Automut of variables). The state of the state   | Resources. Coffee beams, milk, water<br>Manual coffee primer, cafetiere, cays, kertik, gas<br>store<br>Fixed sequence of actions<br>A sufficient amount of time<br>Cosy surroundings<br>Manual coffee grinder, Bioletti, cupi, kertik, gas store<br>Resources. Coffee beams, milk, water<br>Coup (depending on the beverage)<br>a sufficient amount of time   | Safety<br>feeling connected to family and friends<br>Feeling competent |
| of coffee<br>Preparing coffice when<br>people are visiting  | engineer<br>P1, M, 29, civil<br>engineer<br>Daniel, 29, Civil                       | Waking up and senting lie day off right Tate and mall review lie senses Joyfal auticipation: Drackage coffee in the morning as motivation the outcome needs to be right/ proprint coffee any own hands Hioppitality: 'I would like to offer scanething septicit Margement are supposed in field in home: corpores Being able to law scanething special to offer to any guests Stating Loveden Being able to have scanething special to offer to any guests Stating Loveden Demonstrating Lawow-low "I an weak prepared. Rise a way popoliad balencing" Like to expressent & self-confident Like to expressent & self-confident Like to expressent & self-confident  | interlinked<br>Chooing the pipe offset beam<br>Anticipating prospective duration of processes /<br>there is an insid variable (Annount of water, Annount<br>of coffse, grinding derges, ed.)<br>Make with lowe? you ende to take time ?' I hours<br>you of up goods' preferences when it comes to<br>derge the standard of the standard derge the<br>Minimum generation of the standard derge the<br>standard derge the standard derge the<br>st | Resources: Coffee beams, milk, water Manual coffee printer, cafether, caps, kertike, gas store Toxed sequence of actions A sufficient amount of time Corps stronomings Manual coffee printer, painet, caps, kertike, gas store Resources: Coffee beams, milk, water Cup (depending on the bereage) a sufficient amount of time Resources: Coffee beams, Water   |  |
| of coffee   | engineer<br>P1. M, 29. civil<br>engineer  | Waking up and setting lie day off right Tates and small review lie senses Joyful anticpation: Draking coffee in the morning as motivation motivation file concent needs to be right/ properting coffee in the morning as Magnetic area supposed to field at home: Cocytones Magnetic area supposed to field at home: Cocytones Design also to have something special to offer to my own hands liesing hiele to have something special to offer to my own Magnetic area supposed to field at home: Cocytones Design also to have something special to offer to my own Magnetic area supposed to field at home: Cocytones Design also to have also of profer Demonstrating know-how T am well-prepared. Rise a well appointed haloentory: I take to experiment? I have always wanted to try things cot I down't how what rapels think also on my action. I may have a something plat field also on the profess.   | interlinked<br>Chooing the right coThe beam<br>Anticipating prospective duration of processes /<br>thereing is multi-variable (Automat of water, Automat<br>of coThe, prinding denges, etc.)<br>"Adde with low" / opticated to take thiss / 71 hours<br>count of my geneses, band communications'<br>Malaritating a friendly minosphere<br>Choosing the right coThe beam<br>Stellic course of action / using the coThe small<br>stellic course of action / using the coThe small<br>Mill about<br>Mill about   | Resources: Coffee beam, milk, water<br>Mannal coffee printer, cafether, caps, kettle, gas<br>store<br>Fixed sequence of actions<br>A sufficient amount of time<br>Copy stronoundings<br>Mannal coffee printer, paint, kettle, gas store<br>Resources: Coffee beam, milk, water<br>Cup (depending on the loverage)<br>a sufficient amount of time<br>Resources: Coffee beam, Water<br>Mannal coffee printer, fidge, jars, scale, messuring<br>jare.  |  |
| of coffee<br>Preparing coffice when<br>people are visiting  | engineer<br>P1, M, 29, civil<br>engineer<br>Daniel, 29, Civil                       | Waking up and setting lie day off right Tates and small review lie senses Joyful anticpation: Draking coffee in the morning as motivation motivation file concent needs to be right/ properting coffee in the morning as Magnetic area supposed to field at home: Cocytones Magnetic area supposed to field at home: Cocytones Design also to have something special to offer to my own hands liesing hiele to have something special to offer to my own Magnetic area supposed to field at home: Cocytones Design also to have something special to offer to my own Magnetic area supposed to field at home: Cocytones Design also to have also of profer Demonstrating know-how T am well-prepared. Rise a well appointed haloentory: I take to experiment? I have always wanted to try things cot I down't how what rapels think also on my action. I may have a something plat field also on the profess.   | interlinked Chooing the right coffse beam Anticipating prospective duration of pacenses/ Henring in antid variables (Annount of water, Annount of coffse, grinding denges, eds.) "Andle with lower" / you need to take time / '1 know some of my papers haid communication" Multitating a friendly management (Chooing the right coffse take) Veclorating any gauges haid communication? Multitating a friendly management Skills: course of action / ning the coffse number of take? Organizational aklik, Pespurisies, estimation of take? Dopanizational aklik, Pespurisies, estimation of take? Dispanizational aklik, Pespurisies, estimation Dispanizational aklik, Pespur   | Resources Coffee beams, mile, were<br>Manual coffee printer, cafetiere, cape, kertie, gan<br>store<br>Fixed sequence of actions<br>A sufficient amount of time<br>Coy surroundings<br>Manual coffee printer, Bielent, cape, kertie, gas store<br>Resources: Coffee beams, mile, were<br>Cup (depending on the koverage)<br>a sufficient amount of time<br>Resources: Coffee beams, Matter<br>Manual coffee grinds, Fide, jan, scale, messeuting   |  |
| of coffee<br>Preparing coffice when<br>people are visiting  | engineer<br>P1, M, 29, civil<br>engineer<br>Daniel, 29, Civil                       | Waking up and semine like day off right Tats and null revive like senses Joyful anticpation' Drakkage coffee in the morning as motivation into extra the sense of  | interlinked Chooing the right coffse beam Anticipating prospective duration of pacenses/ Henring in antid variables (Annount of water, Annount of coffse, grinding denges, eds.) "Andle with lower" / you need to take time / '1 know some of my papers haid communication" Multitating a friendly management (Chooing the right coffse take) Veclorating any gauges haid communication? Multitating a friendly management Skills: course of action / ning the coffse number of take? Organizational aklik, Pespurisies, estimation of take? Dopanizational aklik, Pespurisies, estimation of take? Dispanizational aklik, Pespurisies, estimation Dispanizational aklik, Pespur   | Resources: Coffee beam, milk, water<br>Mannal coffee printer, cafether, caps, kettle, gas<br>store<br>Fixed sequence of actions<br>A sufficient amount of time<br>Copy stronoundings<br>Mannal coffee printer, paint, kettle, gas store<br>Resources: Coffee beam, milk, water<br>Cup (depending on the loverage)<br>a sufficient amount of time<br>Resources: Coffee beam, Water<br>Mannal coffee printer, fidge, jars, scale, messuring<br>jare.  |  |
| of coffee Preparing coffee when people are visiting Cold brewing of   | engineer<br>P1, M, 29, civil<br>engineer<br>Daniel, 29, Civil                       | Waking up and semira field of different<br>Taste and wall review less senses<br>Joyfal anticpation'. Drakings coffer in the morning as<br>methytalia.<br>The outcome needs to be right/ proprint coffer my own hands<br>Hoopitality. 'I would like to offer something sepcial<br>'Mog guess are supposed to feel at heme.' corryses<br>Being able to base confirmin special for for un y guess'.<br><u>Sharing Locobles</u><br>The best way to be at confirming section of the one<br>access of people<br>Dimensional and the server way good coffer for a large<br>access of people<br>Dimensional and the server way good coffer for a large<br>access of people<br>Dimensional and the server way good coffer for a large<br>access of people<br>access of people think down server.<br>I like to experiment I have always wanted to by things coil<br>down asyocial interpole think down server.<br>I like to share what I have always wanted to by things coil<br>access of the server way.<br>I like to share what in it is interesting as funges coild allo<br>access of the server way access and the server way the finance<br>of the server way as a peoplate statement and using it in the server of the server way and the s   | interlinked Chooing the right coffse beam Anticipating prospective duration of pacenses/ Henring in antid variables (Annount of water, Annount of coffse, grinding denges, eds.) "Andle with lower" / you need to take time / '1 know some of my papers haid communication" Multitating a friendly management (Chooing the right coffse take) Veclorating any gauges haid communication? Multitating a friendly management Skills: course of action / ning the coffse number of take? Organizational aklik, Pespurisies, estimation of take? Dopanizational aklik, Pespurisies, estimation of take? Dispanizational aklik, Pespurisies, estimation Dispanizational aklik, Pespur   | Resources: Coffee beam, milk, water<br>Mannal coffee printer, cafether, caps, kettle, gas<br>store<br>Fixed sequence of actions<br>A sufficient amount of time<br>Copy stronoundings<br>Mannal coffee printer, paint, kettle, gas store<br>Resources: Coffee beam, milk, water<br>Cup (depending on the loverage)<br>a sufficient amount of time<br>Resources: Coffee beam, Water<br>Mannal coffee printer, fidge, jars, scale, messuring<br>jare.  |  |
| of coffee Preparing coffee when people are visiting Cold brewing of   | engineer<br>P1, M, 29, civil<br>engineer<br>Daniel, 29, Civil                       | Waking up and sensing list day off right Tatse and mall review list senses Joyfal anticipation: Drackage coffee in the morning as motivation motivation the outcome needs to be right/ proprint coffee any own hands Hoopitality: 'I would like to offer scenthing sepcial' May ments are supposed to find in the acceleration of the sense of the sens  | interlinked Chooing the right coffse beam Anticipating prospective duration of pacenses/ Henring in antid variables (Annount of water, Annount of coffse, grinding denges, eds.) "Andle with lower" / you need to take time / '1 know some of my papers haid communication" Multitating a friendly management (Chooing the right coffse take) Veclorating any gauges haid communication? Multitating a friendly management Skills: course of action / ning the coffse number of take? Organizational aklik, Pespurisies, estimation of take? Dopanizational aklik, Pespurisies, estimation of take? Dispanizational aklik, Pespurisies, estimation Dispanizational aklik, Pespur   | Resources: Coffle beam, milk, water<br>Mannal cofflee printer, cafefleter, cape, kertiet, gan<br>store<br>Fixed sequence of actions<br>A sufficient amount of time<br>Cosy surroundings<br>Mannal cofflee printer, Bukert, cape, kertie, gan store<br>Resources: Coffle beam, milk, water<br>Cup (depending on the keverage)<br>a sufficient amount of time<br>Resources: Cofflee beam, Water<br>Mannal cofflee grinder, fisher, jars, scale, measuring<br>jar<br>Recipe / Imprintion   | Feding completed   |
| of coffie<br>Preparing coffice when<br>people are visiting<br>Cold braveling of<br>coffice  | engineer<br>P1, M, 29, civil<br>engineer<br>Daniel, 29, Civil<br>engineer           | Waking up and semine the day off right<br>Tates and small review the senses<br>Joyful anticipation'. Drackage coffee in the morning as<br>motivation<br>motivation.<br>The outcome needs to be right/ proprint coffee may own hands<br>Hoopitality: 'I would like to offer something septical<br>"A generate are supposed in field in hears: (acypters<br>Sharing knowledge)<br>The best way to be able to serve vary good coffee for a large<br>area of the serve vary good coffee for a large<br>area of the serve vary good coffee for a large<br>area of the serve vary good coffee for a large<br>area of the serve vary good coffee for a large<br>area of the serve vary good coffee for a large<br>area of the serve vary good coffee for a large<br>area of the serve vary good coffee for a large<br>area of the serve vary good coffee for a large<br>area of the serve vary good coffee for a large<br>area of the serve vary good coffee for a large<br>area of the serve vary good coffee for a large<br>area of the serve vary good coffee for a large<br>area of the serve vary good coffee for a large<br>area of the serve vary good coffee for a large<br>area of the serve vary good coffee for a large<br>area of the serve vary good coffee for a large<br>area of the serve vary good coffee for a large<br>area of the serve vary good coffee for a large<br>area of the serve vary good coffee for a large<br>area of the serve vary good coffee for a large<br>area of the serve vary area of the serve<br>area of the serve vary area of the serve vary area of the serve<br>area of the serve vary area of the serve vary area of the serve<br>area of the serve vary area of the serve vary area of the serve vary<br>area of the serve vary area of the serve vary area of the serve vary<br>area of the serve vary area of the serve vary area of the serve vary | interlinked Chooing the pipe of the beam Anticipating prospective duration of processes 1 and the pipe of the beam of the pipe of the beam of the pipe   | Resources. Coffee beam, mills, water           Manual coffee printer. cafether, cays, kettle, gas store           Fixed sequence of actions           Fixed sequence of actions           Coy surroundings           Munal coffee printer. Coys, here is a store           Coy surroundings           Munal coffee printer. Coys, here is a store           Coy surroundings           Munal coffee printer. Coys, here is a store           Coy (depending on the hoverage)           a sufficient amount of time           Resources: Coffee beam, mills, water           Manual coffee grinder. fildge, jens, scale, measuring by a store           Rescipt / Implemention           May coffing grinder. fildge, jens, toole in potent tool in any text to be able to have if at hand | Feding completed   |
| of coffee Preparing coffse when people are visiting Cold brewing of coffse  | engineer<br>P1, M, 29, civil<br>engineer<br>Daniel, 29, Civil                       | Waking up and sensing like day off right<br>Tates and mall review like senses<br>Joyful maticpation'. Drakkage, coffee in the morning as<br>metriorition<br>the outcome needs to be right/ proprint coffee any own hands<br>Hospitality: 'I would like to offer something special'<br>My genesis are supposed to offer something special'<br>My genesis are supposed to offer a something special'<br>My genesis are supposed to offer a something special'<br>My genesis are supposed to offer a something special'<br>My genesis are supposed to a field at hand' corpuses<br>Design also to how the source of the source of the special<br>area of the source of the source of the source of the source<br>Demonstrating know-how<br>T an well-proposed. like a well appointed hilocatory' / faeling con-<br>1 dort laws what people this showt my action. I am athur<br><u>Forman</u> any better<br>Hate to determine I have always wanted by things coll<br>1 dort laws what people this interresting as things coll also<br><u>Forman</u> any better<br>Hate to determine it have always wanted to try things of<br>1 like to determine the three could out with any filemotic<br>Hate of the source of the source of the stressers and up just<br>mere decoration<br>Liow analyses 'to has could' resting a formation<br>1 like to the the three could out of the stressers' and up just<br>mere decoration.   | interlinked interlinked Chooking the right coffse beam Anticipating prospective duration of processes / Beering in unit variables (Annount of water, Annount of coffse, grinding deters, etc.) "Adde with love" / you need to take time / 'I know one of my papers had communications' Minimizing a friendly management (Chooking the right coffse beam Skills: course of action / using the coffse market the tight way Organizational addits. Poptmicing, estimation of time/permentsex: How leag does not take? How much with the right of the right coffse beam Organizational addits. Poptmicing, estimation of time/permentsex: How leag does not take? How much with any Organizational addits. Poptmicing, estimation of time/permentsex: How leag does not take? How much with any Organizational addits. Poptmicing, estimation be up for it". Being inplied searching for the right coffse T used to be up for it". Betwilling to take time / time-per from every-day lift / i > or the awate.  | Resources Coffle beam, mill, were<br>Manual coffle printer, cafefler, caps, kertle, gas<br>store<br>Fixed sequence of actions<br>Fixed sequence of actions<br>A sufficient amount of time<br>Cosy surroundiges<br>Manual coffle grinder, fields, pass stove<br>Resources: Coffle beam, mill, water<br>Cup (depending on the loverage)<br>a sufficient amount of time<br>Resources: Coffle beam, Water<br>Manual coffle grinder, fields, jun, scale, meanuting<br>Recipe / Implemion<br>May coffle grinder, fields, jun, scale, meanuting<br>Recipe / Implemion  | Feding completed   |
| of coffee Preparing coffies when proper are visions Cold brewing of coffee  | engineer<br>P1, M, 29, civil<br>engineer<br>Daniel, 29, Civil<br>engineer           | Waking up and semine the day off right<br>Tates and small review the senses<br>Joyful anticipation'. Drackage coffee in the morning as<br>motivation<br>motivation.<br>The outcome needs to be right/ proprint coffee may own hands<br>Hoopitality: 'I would like to offer something septical<br>"A generate are supposed in field in hears: (acypters<br>Sharing knowledge)<br>The best way to be able to serve vary good coffee for a large<br>area of the serve vary good coffee for a large<br>area of the serve vary good coffee for a large<br>area of the serve vary good coffee for a large<br>area of the serve vary good coffee for a large<br>area of the serve vary good coffee for a large<br>area of the serve vary good coffee for a large<br>area of the serve vary good coffee for a large<br>area of the serve vary good coffee for a large<br>area of the serve vary good coffee for a large<br>area of the serve vary good coffee for a large<br>area of the serve vary good coffee for a large<br>area of the serve vary good coffee for a large<br>area of the serve vary good coffee for a large<br>area of the serve vary good coffee for a large<br>area of the serve vary good coffee for a large<br>area of the serve vary good coffee for a large<br>area of the serve vary good coffee for a large<br>area of the serve vary good coffee for a large<br>area of the serve vary good coffee for a large<br>area of the serve vary good coffee for a large<br>area of the serve vary area of the serve<br>area of the serve vary area of the serve vary area of the serve<br>area of the serve vary area of the serve vary area of the serve<br>area of the serve vary area of the serve vary area of the serve vary<br>area of the serve vary area of the serve vary area of the serve vary<br>area of the serve vary area of the serve vary area of the serve vary | interlinked Chooing the pipe of the beam Anticipating prospective duration of processes 1 and the pipe of the beam of the pipe of the beam of the pipe   | Resources. Coffee beam, mills, water           Manual coffee printer. cafether, cays, kettle, gas store           Fixed sequence of actions           Fixed sequence of actions           Coy surroundings           Munal coffee printer. Coys, here is a store           Coy surroundings           Munal coffee printer. Coys, here is a store           Coy surroundings           Munal coffee printer. Coys, here is a store           Coy (depending on the hoverage)           a sufficient amount of time           Resources: Coffee beam, mills, water           Manual coffee grinder. fildge, jens, scale, measuring by a store           Rescipt / Implemention           May coffing grinder. fildge, jens, toole in potent tool in any text to be able to have if at hand | Feding complexe  |

Figure 11.5 An exemplary accumulation chart.

Take an anecdotal practice or an accumulated positive practice bundle as a starting point for the story. Do not simply recount what was gathered in Step 2 but create your own envisioned practice out of the existing material. Start adding ideas of how to improve psychological need fulfilment which fit the elements given. To be clear, this is not a further step of analysis, but already an act of design. The ideal practice narrative's purpose is to envision practices that should emerge through using the yet-to-be-specified products and/or services with the help of insights from the gathered positive practices. At best, the resulting narratives represent a realistic and rich description of how a future positive practice should unfold in everyday life.

The ideal practice serves as a reference for the later specification of the 'material'. It allows revisiting the initial idea (as a reference) as well as giving to answer the crucial question of whether the created product or service is able to shape the envisioned practice and experiences.

The following guideline helps to structure the narrative and to keep all necessary elements in view:

- *Context*. Describe the situation in which the practice is placed through time, location and related previous and following events.
- *People*. Introduce the acting practitioners who engage in the practice by age, gender, profession (if necessary), personality and other relevant elements of their life-world.
- *Motivation.* State why the practitioner engages in the practice. Clarify the personal meaning of the practice and describe how the practice fulfils the needs.
- *Interaction*. Describe in detail how the practice unfolds over time. Describe all single activities and meaningful moments. Emotions and thoughts of your practitioner should be as detailed as possible. Use quotes from Step 2 to make it as authentic as possible. Keep the material vague. The narrative should focus on the interaction as if the material already existed.
- *Happy ending*. Summarise the whole practice and make sure that your practitioner is happy and satisfied because of performing the practice. Describe the final state of the practitioner.

The author should stay positive throughout the whole narrative. A narrative of an ideal practice avoids all traces of a pejorative undertone and should not be negative or sarcastic. The story makes the practice accessible to others. To be sure, the narrative does not have to be a written story. Animated cartoons, storyboards (see Figure 11.6), theatre plays or videos are also ways to tell a story. They help people to understand the narrative based on additional visual information. Another advantage of, for example, video as a format, is that the speed and duration of the narrative can be better controlled. However, videos and cartoons need time and resources to prepare. This extra portion of effort does not automatically make a difference and can even make it more complicated. For example, video will inevitably show details unimportant to the story but nevertheless likely to grab attention, while written stories generally allow for a much better control of distracting detail (also see Diefenbach et al., 2010).

For our case study, three narratives were created. *Coffee-Love* is a narrative based on *brewing a coffee as a ritual*, predominantly fulfilling a need for routine and relaxation (i.e., security). The second narrative, called *Experto*, is based on *brewing a coffee in a professional way* and addresses the need for competence. The third narrative, called *Share-Co*, is based on *brewing a coffee for others* and tells the story of experiencing relatedness. Undeniably, the



After the alarm clock rings Julia awakes and turns it off. The first rays of the sunshine through the window.



After everything is prepared, Co-Lo shows in detail how the coffee is brewed. The whole brewing process is very transparent.



Julia stretches out and starts to think about the forthcoming day. But her first thought is: "First, I need a coffee". The sound of Co-Lo heating-up shows Julia that Co-Lo is ready to start the day.



Julia is still following it every morning again and again. Co-Lo spreads coffee aroma through the whole kitchen. More intensive than the machine Julia used before.



Now Julia is in her element. She knows the process of brewing coffee by heart although it is complex. Instead of doing everything automatically Co-Lo leaves many steps to Julia. For Julia it is already some kind of routine to cooperate with Co-Lo.



With a cup of coffee in her hand Julia is ready to start the day – even before she took the first sip.

*Figure 11.6* Excerpt of the Coffee-Love narrative. Note that the original story is more extensive, and more images are included in the storyboard.

number of narratives and the number of bundles of shared meaning match unintentionally. Based on the three bundles of shared meanings, more narratives would be possible and even beneficial. For a brief example of an ideal practice narrative, see Figure 11.6.

Narratives of ideal practices can be evaluated easily by potential users. Positive practitioners from the interviews can be revisited and asked to comment on the stories. This input can be used to improve the narrative further.

#### Step 5: Specify the material to shape the ideal practice

So far, the material that was used to formulate the ideal practice narratives was deliberately left vague. In the fifth step, the material is specified, based on the narratives. In other words, the 'design problem' is specified by the material (i.e., product, service) in a way that it will evoke and shape the practice through the functionality and interaction offered.

To generate concepts for analogue or digital products and services is the heart of the design practitioners' work. Most design agencies or companies follow their own processes of how concepts should be generated. Thus, this step does not include a formal guideline or tool. We believe that designers and developers are far better off using their own processes and the procedures they are experienced with. However, we suggest that people involved in the creative process should familiarise themselves with the narratives and understand them as the objective and reference for their design work. At best, people participate in the design, who also conducted the interviews and developed the narratives. All in all, designers involved in this step should be able to relate to the narratives and use their capacity for empathy to create a 'material' able to evoke the practice.

In our case study, six coffee machines were created. Figure 11.7 presents the concepts and a short description of the design rationales and intended need fulfilment.

#### Ideal practice narrative: Coffee Love





A machine that still has many manual steps. A transparent water tank, coffee decanter and an hourglass like shape embody the process and let users participate.

The machine is very transparent so that users can participate in the process. Moreover, the distance between filter and water supply allows the coffee's smell to spread.

#### Ideal practice narrative: Experto





A machine that is like a laboratory. Users can manipulate parameters such as grinding, water temperature and amount of water precisely. This degree of freedom increases the influence users can take on the actual coffee. Moreover, most components are attached manually that is based on a workmanlike manner.

The machine provides separate parts for each step of the brewing process. Coffee grinder and water tank are side by side and offer marks to measure all required components. Before the coffee is brewed the grinded coffee can be checked in the filter a second time.

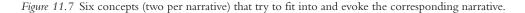
#### Ideal practice narrative: Share-Co



A machine that is placed on the table to serve coffee to others. Having the machine on the table no one has to leave the table and the social interaction remains stable. When the coffee is ready the host could show his hospitality by offering sugar and milk to her guests.



The two-sided brew-station provides space for four cups. The host can fine-tune the coffee for each cup from one side of the machine and guests could see how the coffee is prepared individually from the other side.



#### Step 6: Realise the material

In the previous steps, meaning and competence (Step 4) and the material (Step 5) were combined in a particular way to create an ideal practice. In the final step, the actual material is realised. This requires a specialised set of design skills, depending on the used material (e.g., particular technologies), which is beyond the scope of the present chapter. Keep in mind, that the design narrative itself no longer matters, as the material has to tell the narrative through its experiential qualities, functionality and detailed interaction - i.e., on its own. Step 5 represents the bridge between wellbeing and products/services we were looking for. The second version of the ideal practice narrative presents an integrated story, material, emerging practices and experiences together, as one interdependent unit. But while the material remains tangible and consistent, the practices and experiences are intangible and need to be reproduced through situated performances in everyday life. We believe that the process that is described in this chapter supports the inscribing of the practice and especially its meaning into the material. If the material is used in an intended situation, it will help to achieve a result which is as close as possible to the desired ideal in a practice-as-performance situation. As a result, this process can be supported by additional information given to potential users about the envisioned practice. In this respect, the ideal practice narrative can be used further as a reference document for marketing or any related purpose in an industrial setting.

# Conclusion

Nowadays, to explicitly design for subjective wellbeing is an accepted objective of HCI and ID. Nevertheless, a very large part of this work in this area is still concerned with clarifying what wellbeing, meaning and enjoyment is. Up to now, design practice remained more or less unaffected by the research on subjective wellbeing. We believe this to be due to a gap between the abstract, intangible notion of wellbeing, needs and experiences and the concreteness of digital or analogue products. It seems easy to proclaim that it is 'all about experiences', without addressing the question of *how* concrete products and services can be designed to create those experiences any further.

The presented approach to design for wellbeing intends to bridge the gap between abstract and concrete. It uses Hassenzahl's approach to experience design, i.e., to provide need fulfilment and positive experience through particular functionality, interaction and form bundled into a technology (Law et al., 2009) and combines it with social practice theory to connect meaning with the material. The step-by-step approach is meant as a sufficiently detailed, but still adaptable, process for practitioners. It is a starting point rather than a fixed process. It seeks to inspire a more systematic approach to the design of wellbeing, without being overly prescriptive and rigid.

We believe that the described process is able to provide a more explicit grounding of products and services in wellbeing. Gathering positive practices, understanding them, combining them, idealising them, turning them into a narrative and finally inscribing them into material is a highly reflective process. It helps to bridge the gap between theory and material (in our case a product/technology). As Dalsgaard and Dinger put it: 'It is exactly this process of grounding, re-grounding, articulation and re-articulation that facilitates exchanges and thus reflections on the ties between theory and practice' (Dalsgaard & Dindler, 2014, p. 1643).

In the end, design is always normative. Any new product will change existing practices – whether intended by the designers or not. Thus, designers carry responsibility not

only for the material and its quality, but also for the practices it encourages and experiences that are mediated. Naturally, designers try to anticipate possible side-effects and misuses of the envisioned product or service. This, however, appears quite passive. With the present process we encourage designers to take a more active role by explicitly addressing wellbeing and envisioned practices *before* a product is designed.

# Acknowledgements

All presented tools and case studies are outcomes of the project Design for Wellbeing. NRW. This work has been funded by Leitmarkt Agentur NRW and the European Regional Development Fund (EFRE-0800005). For more information see www.design-for-wellbeing.org.

# References

Aporta, C., & Higgs, E. (2005). Satellite culture. Current Anthropology, 46(5), 729-753.

- Blythe, M.A., & Wright, P.C. (2006). Pastiche scenarios: Fiction as a resource for user centred design. Interacting with Computers, 18(5), 1139–1164.
- Dalsgaard, P., & Dindler, C. (2014). Between theory and practice: Bridging concepts in HCI research. In Proc. CHI 2014 (pp. 1635–1644).
- Desmet, P., & Pohlmeyer, A.E. (2013). Positive design: An introduction to design for subjective wellbeing. *International Journal of Design*, 7(3), 5–19.
- Diefenbach, S. (2017). Positive technology A powerful partnership between positive psychology and interactive technology. A discussion of potential and challenges. *Journal of Positive Psychology and Wellbeing*, 2(1), 1–22.
- Diefenbach, S., Hassenzahl, M., Eckoldt, K., Hartung, L., Lenz, E., & Laschke, M. (2017). Designing for well-being: A case study of keeping small secrets. *The Journal of Positive Psychology*, 12(2), 151–158.
- Diefenbach, S., Hassenzahl, M., Eckoldt, K., & Laschke, M. (2010). The impact of concept (re) presentation on users' evaluation and perception. In *Proceedings of the 6th Nordic Conference on Human-Computer Interaction: Extending Boundaries* (pp. 631–634).
- Hassenzahl, M. (2018). The thing and I (Spring of '17 remix). In M. Blythe, & A. Monk (Eds.), Funology 2 – From Usability to Enjoyment (pp. 301–313). Cham: Springer International Publishing.
- Hassenzahl, M., Diefenbach, S., & Göritz, A. (2010). Needs, affect, and interactive products Facets of user experience. *Interacting with Computers*, 22(5), 353–362.
- Hassenzahl, M., Eckoldt, K., Diefenbach, S., Laschke, M., Lenz, E., & Kim, J. (2013). Designing moments of meaning and pleasure. Experience design and happiness. *International Journal of Design*, 7(3), 21–31.
- Huta, V., & Ryan, R.M. (2010). Pursuing pleasure or virtue: The differential and overlapping well-being benefits of hedonic and eudaimonic motives. *Journal of Happiness Studies*, 11, 735–762.
- Ihde, D. (1990). Technology and the Lifeworld: From Garden to Earth. Indianapolis, IN, USA: Indiana University Press.
- Jordan, P.W. (2000). Designing Pleasurable Products : An Introduction to the New Human Factors. London, UK: Taylor & Francis.
- Law, E.L.-C., Roto, V., Hassenzahl, M., Vermeeren, A.P.O.S., & Kort, J. (2009). Understanding, scoping and defining user experience. In *Proceedings of the 27th International Conference on Human Factors in Computing Systems – CHI 09* (p. 719).
- Lyubomirsky, S. (2007). The How of Happiness: A New Approach to Getting the Life You Want. New York, NY, USA: Penguin Books.
- Reckwitz, A. (2002). Toward a theory of social practices: A development in culturalist theorizing. *European Journal of Social Theory*, 5(2), 243–263.
- Sheldon, K.M., Elliot, A.J., Kim, Y., & Kasser, T. (2001). What is satisfying about satisfying events ? Testing 10 candidate psychological needs. *Journal of Personality and Social Psychology*, 80(2), 325–339.

- Sheldon, K.M., & Lyubomirsky, S. (2006). Achieving sustainable gains in happiness: Change your actions, not your circumstances. *Journal of Happiness Studies*, 7(1), 55–86.
- Shove, E., Pantzar, M., & Watson, M. (2012). The Dynamics of Social Practice: Everyday Life and How It Changes. London, UK: SAGE Publications Ltd.
- Wood, L.E. (1997). User Interface Design: Bridging the Gap from User Requirements to Design. Boca Raton, FL: CRC Press.